

WILLARD A. PALMER MORTON MANUS AMANDA VICK LETHCO

Title Title	Start on page	Title Start on pa
Adult ALL-TIME FAVORITES	5 1 (3079) 49	Adult NOTESPELLER BOOK 1 (18116)
Adult CHRISTMAS BOOK 1	(2466) 29	Adult POP SONG BOOK 1 (2463)
dult COUNTRY BOOK 1 (2	506) 54	Adult SACRED BOOK 1 (2468)
dult DUET BOOK 1 (2227)	13	Adult SIGHT READING BOOK 1 (14539)
dult EAR TRAINING BOOK	(1 (5732) 6	Adult THEORY BOOK 1 (2462)
dult FINGER AEROBICS 1 dult FLASHCARDS (1900) dult JAZZ/ROCK Course (3		CHRISTMAS HITS, Level 1 (17108) GREATEST HITS, Level 1 (16505)

Alfred's Basic Adult Piano Course is designed for the adult beginner who wishes to learn the piano by playing chords quickly. The course has a number of features that make it particularly successful in achieving this goal. It progresses very smoothly, with no gaps that cause the skipping of hard sections. In addition, it teaches chords for both hands. Because of this, the pieces in Alfred's Basic are more musical and make playing a richer, more rewarding experience.

Also taught is the understanding of how chords are formed. Instead of memorizing chords,

students learn how to derive them regardless of what key they are playing in. Finally, the choice of song material is outstanding, with some popular and familiar favorites mixed with tuneful originals, all adding to the fun and enjoyment of making music.

The student is encouraged to use the compact disc recording or the General MIDI disk. Playing along with these recordings is not only enjoyable, but is invaluable for reinforcing musical concepts such as rhythm, dynamics and phrasing.



Contents

INTRODUCTION TO PLAYING

- 4 How to Sit at the Piano.
- 5 Finger Numbers. Piano Tones.
- 6 The Keyboard.
- 7 Name That Key!

C POSITION

- 8 Right Hand C Position. Treble Clef Sign. RIGHT HAND WARM-UP.
- 9 Quarter Notes & Half Notes. Measure, Bar Line, Double Bar. ODE TO JOY.
- 10 Left Hand C Position. Bass Clef Sign. LEFT HAND WARM-UP.
- 11 The Whole Note. AURA LEE.

THE GRAND STAFF

The Grand Staff. Time Signature, 4.
Whole Rest. Repeat Sign.

PLAYING C-G ON THE GRAND STAFF

- 13 ROCK-ALONG. MEXICAN HAT DANCE.
- Melodic Intervals, 2nds, 3rds.
 Dynamic Signs, p, mf.
 AU CLAIRE DE LA LUNE.
 TISKET, A TASKET.
- 15 Harmonic Intervals, 2nds, 3rds.

 Quarter Rest. **f**. ROCKIN' INTERVALS.
- Melodic 4ths, 5ths.
 GOOD KING WENCESLAS. MY FIFTH.
- 17 Harmonic 4ths, 5ths. JINGLE BELLS.

INTRODUCTION TO CHORDS

- 18 The C Major Chord.
- 19 Half Rest. BROTHER JOHN. HERE'S A HAPPY SONG!
- 20 Introducing B for LH. Two Important Chords for LH—C Major, G⁷.

- 21 Tied Notes. MERRILY WE ROLL ALONG. LARGO (from "The New World").
- Introducing B for RH.C Major, G⁷ Chords for RH.
- 23 MARY ANN.
- Time Signature, $\frac{3}{4}$. The Dotted Half Note. ROCKETS.
- 25 Slurs & Legato Playing. WHAT CAN I SHARE?
- Introducing A for LH.F Major Chord for LH.
- 27 Warm-Up using C, G⁷ & F Chords for LH. WHEN THE SAINTS GO MARCHING IN.
- 28 Introducing A for RH.C & F Chords for RH.
- 29 Warm-Up using C, G⁷ & F Chords for RH. WHEN THE SAINTS GO MARCHING IN.

G POSITION

- 30 G Position. Intervals in G Position.
- 31 LOVE SOMEBODY! A FRIEND LIKE YOU.
- 32 THE DONKEY.
- 33 The Sharp Sign.
 MONEY CAN'T BUY EV'RYTHING!
- 34 The G Major & D⁷ Chords for LH.
- 35 THE CUCKOO.
- 36 The G Major & D⁷ Chords for RH. Block Chords & Broken Chords.
- 37 The Damper Pedal. HARP SONG.
- Introducing E for LH.A New Position of the C Major Chord.
- 39 Warm-Up using G, D⁷ & C Chords. BEAUTIFUL BROWN EYES.
- 40 Introducing E for RH.
 New C Major Chord Position for RH.
- 41 Warm-Up using G, D⁷ & C Chords. ALPINE MELODY.

MIDDLE C POSITION

- 42 Middle C Position. THUMBS ON C!
- 43 Crescendo, Diminuendo. WALTZ TIME.
- 44 Fermata. GOOD MORNING TO YOU!
- 45 Eighth Notes.
 HAPPY BIRTHDAY TO YOU!
- 46 D.C. al Fine.
 STANDING IN THE NEED OF PRAYER.
- 47 Combining Middle C and C Position. THE GIFT TO BE SIMPLE.
- 48 Dotted Quarter Notes.
- 49 Measures from Familiar Songs Using Dotted Quarter Notes.
- 50 ALOUETTE.

EXPANDING THE 5 FINGER POSITION

- 51 Measuring 6ths.
- 52 LAVENDER'S BLUE.
- 53 KUM-BA-YAH!
- 54 LONDON BRIDGE.
 MICHAEL, ROW THE BOAT ASHORE.
- 55 BLOW THE MAN DOWN!
- Moving Up and Down the Keyboard in 6ths. LONE STAR WALTZ.
- 57 Staccato.
- 58 Measuring 7ths & Octaves.
- 59 CAFÉ VIENNA.
- 60 The Flat Sign. ROCK IT AWAY!
- 61 Measuring Half Steps & Whole Steps. Tetrachords.

SCALES & CHORDS—THE KEY OF C MAJOR

- 62 The Major Scale. The C Major Scale.
- 63 **ff**. JOY TO THE WORLD!
- 64 More about Chords.
- 65 COCKLES AND MUSSELS.
- 66 The Primary Chords in C Major. Chord Progressions.
- 67 About the Blues. GOT THOSE BLUES!
- 68 RH Extended Position.
 ON TOP OF OLD SMOKY.

THE KEY OF G MAJOR

- 70 The G Major Scale. The Key of G Major.
- 71 Changing Fingers on the Same Note. THE CAN-CAN.

- 72 The Primary Chords in G Major. THE MARINES' HYMN.
- 73 Syncopated Notes. Natural Sign. 1st & 2nd Endings. WHY AM I BLUE?

THE KEY OF F MAJOR

- 74 The F Major Scale.
- 75 Eighth Rest. Accent Sign. LITTLE BROWN JUG.
- 76 The Primary Chords in F Major. CHIAPANECAS.
- 78 O SOLE MIO.
- 79 Arpeggiated Chords.

THE KEY OF A MINOR

- 80 The Key of A Minor. The A Harmonic Minor Scale.
- 81 More Syncopated Notes. JERICHO.
- 82 Overlapping Pedal. *mp*. GREENSLEEVES.
- 84 More about Triads.The Primary Chords in A Minor.
- 85 GO DOWN, MOSES.

THE KEY OF D MINOR

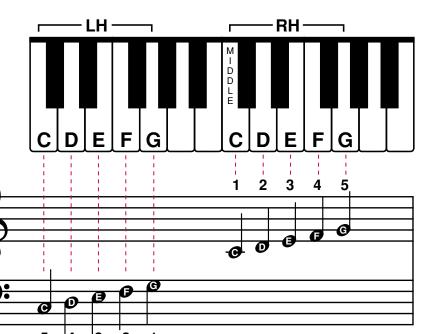
- 86 The Key of D Minor.
 The D Harmonic Minor Scale.
- 87 pp. SCARBOROUGH FAIR.
- 88 The Primary Chords in D Minor. RAISINS AND ALMONDS.
- 90 HE'S GOT THE WHOLE WORLD IN HIS HANDS.
- 92 THE ENTERTAINER.
- 94 Eighth Note Triplets. AMAZING GRACE.
- 96 OVER THE RAINBOW.
- 98 AT LAST.
- 100 SINGIN' IN THE RAIN.
- 102 LAURA.
- 104 HAVE YOURSELF A MERRY LITTLE CHRISTMAS.
- 106 THE BALLAD OF GILLIGAN'S ISLE.
- 108 CHATTANOOGA CHOO CHOO.
- 112 Certificate of Award.

The Grand Staff

The BASS STAFF and TREBLE STAFF, when joined together with a BRACE, make up the **GRAND STAFF**.

Treble Clef

Bass Clef



TIME SIGNATURE

Music has numbers at the beginning called the **TIME SIGNATURE**.



means 4 beats to each measure.


means a **QUARTER NOTE** gets one beat.

PLAYING ON THE GRAND STAFF

Only the starting finger number for each hand is given.


The following practice procedure is recommended for the rest of the pieces in this book:

- 1. Clap (or tap) & count.
- 2. Play & count.
- 3. Play & sing the words, if any.



This sign is a **WHOLE REST**. LH is silent a whole measure!

RH silent a whole measure.



You are now ready to begin ADULT FINGER AEROBICS.

Moving Up & Down the Keyboard in 6ths

To play popular and classical music, you must be able to move freely over the keyboard. These exercises will prepare you to do this. Each hand plays 6ths, moving up and down the keyboard to neighboring keys. READ ONLY THE LOWEST NOTE OF EACH INTERVAL, adding a 6th above!

A UP TO G AND BACK. RH 6ths, MOVING FROM

Begin with RH 1 on MIDDLE C.



DOWN TO A AND BACK. LH 6ths, MOVING FROM


Begin with LH 1 on MIDDLE C.



LONE STAR WALTZ [4]

This piece combines the positions used in LONDON BRIDGE with Moving Up & Down the Keyboard in 6ths.







LH Warm-Up


Practice many times, very slowly. These four measures contain everything new that you will find in the LH of *THE ENTERTAINER!*



THE ENTERTAINER (1)







^{* &}quot;Not fast" is the composer's own indication!