Skills Review Workbook

Even & odd numbers and doubling

Reading the clock

math

Addition and subtraction facts within 18

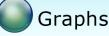
Adding two-digit numbers

Geometry and fractions

Three-digit numbers



Measuring



Regrouping



Money

Introduction to multiplication





Copyright 2017 Maria Miller

EDITION 7/2017

All rights reserved. No part of this book may be reproduced or transmitted in any form or by any means, electronic or mechanical, or by any information storage and retrieval system, without permission in writing from the author.

Copying permission: For having purchased this book, the copyright owner grants to the teacher-purchaser a limited permission to reproduce this material for use with his or her students; however, no permission is granted for commercial resale of the material. In other words, the teacher-purchaser MAY print or otherwise make copies of the pages to provide them at no cost to his or her students. The copyright holder also grants permission to the purchaser to make an electronic copy of the material for the purpose of back-up in the event of the loss or corruption of the primary copy. If you have other needs, such as licensing for a school or tutoring center, contact the author at http://www.MathMammoth.com/contact.php

Contents

Foreword	6
Chapter 1: Some Old, Some New	
Skills Review 1	7
Skills Review 2	8
Skills Review 3	9
Skills Review 4	10
Skills Review 5	11
Skills Review 6	12
Skills Review 7	13
Skills Review 8	14
Skills Review 9	15

Chapter 2: Clock

Skills Review 10	16
Skills Review 11	17
Skills Review 12	18
Skills Review 13	19
Skills Review 14	20
Skills Review 15	21
Skills Review 16	22
Skills Review 17	23

Chapter 3: Addition and Subtraction Facts Within 0-18

Skills Review 18	24
Skills Review 19	25
Skills Review 20	26
Skills Review 21	27
Skills Review 22	28
Skills Review 23	29
Skills Review 24	30
Skills Review 25	31
Skills Review 26	32
Skills Review 27	33

Skills Review 28	34
Skills Review 29	35
Skills Review 30	36
Skills Review 31	37
Skills Review 32	38
Skills Review 33	39
Skills Review 34	40

Chapter 4: Regrouping in Addition

Skills Review 35	41
Skills Review 36	42
Skills Review 37	43
Skills Review 38	44
Skills Review 39	45
Skills Review 40	46
Skills Review 41	47
Skills Review 42	48
Skills Review 43	49

Chapter 5: Geometry and Fractions

Skills Review 44	50
Skills Review 45	51
Skills Review 46	52
Skills Review 47	53
Skills Review 48	54
Skills Review 49	55
Skills Review 50	56
Skills Review 51	57

Chapter 6: Three-Digit Numbers

Skills Review 52	58
Skills Review 53	59
Skills Review 54	60
Skills Review 55	61
Skills Review 56	62
Skills Review 57	63
Skills Review 58	64
Skills Review 59	65

Chapter 7: Measuring

Skills	Review	60	66
Skills	Review	61	67
Skills	Review	62	68
Skills	Review	63	69
Skills	Review	64	70
Skills	Review	65	71
Skills	Review	66	72
Skills	Review	67	73

Chapter 8: Regrouping in Addition and Subtraction

Skills	Review	68	74
Skills	Review	69	75
Skills	Review	70	76
Skills	Review	71	77
Skills	Review	72	78
Skills	Review	73	79
Skills	Review	74	80
Skills	Review	75	81
Skills	Review	76	82

Chapter 9: Money

Skills Review 77	83
Skills Review 78	84
Skills Review 79	85
Skills Review 80	86
Skills Review 81	87

Chapter 10: Exploring Multiplication

Skills Review 82	88
Skills Review 83	89
Skills Review 84	90
Skills Review 85	91
	02

Foreword

Math Mammoth Grade 2 Skills Review Workbook has been created to complement the lessons in Math Mammoth Grade 2 complete curriculum. It gives the students practice in reviewing what they have already studied, so the concepts and skills will become more established in their memory.

These review worksheets are designed to provide a spiral review of the concepts in the curriculum. This means that after a concept or skill has been studied in the main curriculum, it is then reviewed repeatedly over time in several different worksheets of this book.

This book is divided into chapters, according to the corresponding chapters in the *Math Mammoth Grade* 2 curriculum. You can choose exactly when to use the worksheets within the chapter, and how many of them to use. Not all students need all of these worksheets to help them keep their math skills fresh, so please vary the amount of worksheets you assign your student(s) according to their needs.

Each worksheet is designed to be one page, and includes a variety of exercises in a fun way without becoming too long and tedious.

The answer key is separate and included in the zip file download.

I wish you success in teaching math!

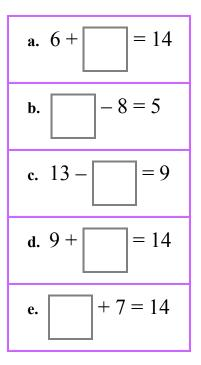
Maria Miller, the author

(This page intentionally left blank.)

1. Starting at the top, find the **odd** numbers and color a path through the maze.

7	12	2	10	4
16	19	10	14	6
8	11	18	22	16
13	28	20	18	4
10	25	16	12	24
22	31	50	30	32
36	24	39	36	28
42	46	43	40	46
72	41	46	48	42
53	50	48	56	54

2. Find the missing numbers.



3. Solve these subtractions by thinking of the DISTANCE between two numbers.

a. $20 - 17 =$	b. $97 - 92 = $	c. $67 - 65 = $

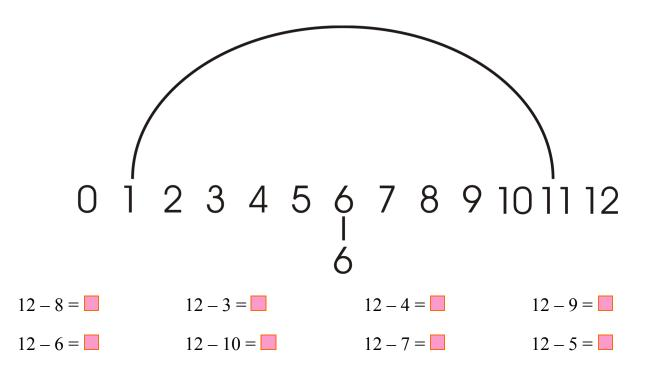
- 4. Solve the word problems.
- a. On a nature hike, Mariah collected 9 rocks, 9 flowers, and 2 pine cones. Aaron collected 8 pine cones, 4 rocks, and 7 feathers.

Who collected more items? How many more?

b. Jim started putting a puzzle together at 2:30 and finished at 5:00. How long did it take him to put together the puzzle?

An hour and a half later, Jim had pizza for supper. What time did Jim eat supper?

1. Fill and color the number rainbow. Then practice the subtraction problems.



2. Add 8 to each number on the bottom. Notice the pattern!

6	12	18	24	30	36	42	48	54	60	66

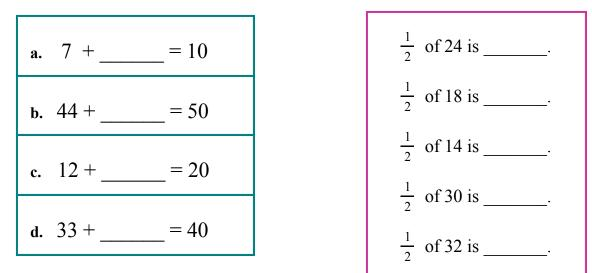
- 3. Write the time using the expressions "past" or "till."
 - **a.** 8:35
 - **b.** 11:20

4. First, subtract to the previous whole ten. Then, subtract some more.

a. $61 - 8$	b. $43 - 7$	c. $82 - 9$	
61 =	43 =	82 =	

1. Find the missing numbers.

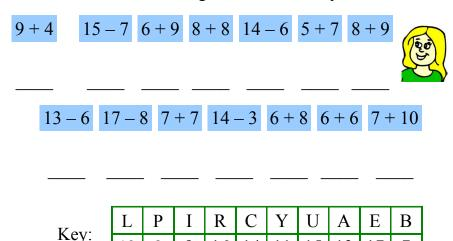
2. Find one-half of the given numbers.



3. Solve the puzzle to find out what Laura got for her birthday.

8

9



16 14 11

15 13

17

7

- 4. Solve the word problems.
 - **a.** At 8:30, Bruce started painting the shed. It took him four and a half hours to paint it. What time did he finish?
 - **b.** Gwen had \$57. Then, she bought a doll for \$14 and a sticker book for \$4. How much money does she have left?

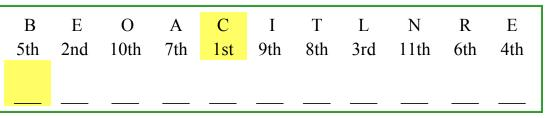
1. Complete the next ten.

a. 73 + =	b. 41 + =	c. 95 + =
-----------	------------------	-----------

2. Subtract.

a. 15 – 6 =	b. 17−9 =	c. 16 – 7 =
d. 18−9 =	e. $15 - 7 = $	f. 17−8 =

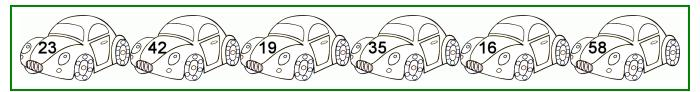
- 3. Harmony peeled 19 potatoes to make a big pot of potato soup and thought she was finished, but then her mom brought in 8 more potatoes that had been "hiding" in the back of the fridge. How many potatoes did she have to peel, in total?
- 4. **a.** Skippy Squirrel buried 33 acorns in the woods and Squeaky Squirrel buried 29. How many more acorns did Skippy Squirrel bury than Squeaky Squirrel?
 - **b.** Uh oh! Squeaky Squirrel can only remember where he buried 19 of his acorns. How many of his acorns did he lose?
- 5. Put the letters in order to make a word. The first letter of your new word is "C."



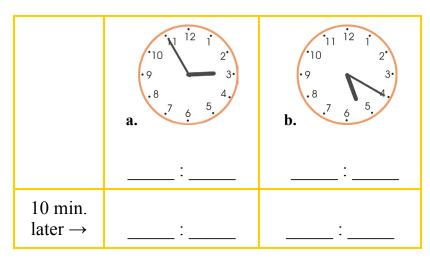
6. Fill in the missing dates in the table. Use the calendar to help!

Date 2 weeks ago	Date now	Date 2 weeks later
	November 23	

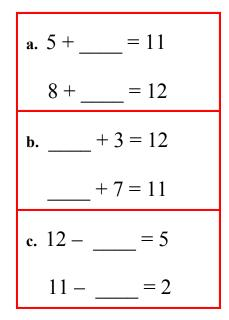
1. If the number is even, color the car blue. If the number is odd, color the car red.



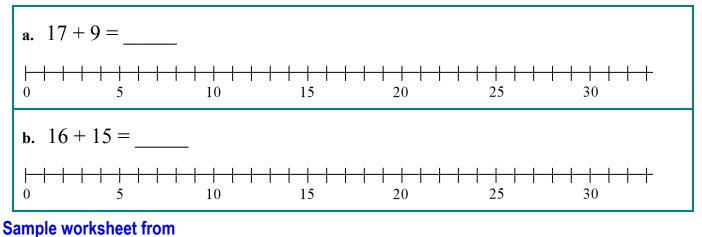
- 2. Justin built a tower using 87 building blocks. Oh no! Justin's pet goat, Peter, came and licked the tower, and 30 of the blocks fell down. How many blocks are still standing?
- 3. Write the time that the clock shows, and the time 10 minutes later.



4. Add or subtract.



5. Draw the lines to show the additions on the number line.

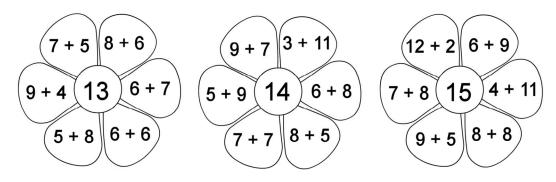


www.mathmammoth.com

1. Add. Compare the problems.

a. $9 + 7 = $	
69 + 7 = _	
b. $9 + 4 = $	
49 + 4 = _	

- 3. Write < , > , or = .
 - **a.** 74 + 7 74 + 9 **b.** 30 5 30 8 **c.** $\frac{1}{2}$ of 18 9
- 4. a. Caleb had too many hats! He gave half of his hats to his friend Corey, and then he had 15 hats left. How many hats did Caleb have originally?
 - **b.** Caleb still had too many hats! He gave 6 hats to the mailman. How many hats does Caleb have now?
- 5. Add in your head and color if the sum equals the number in the middle of the flower.



6. Find the differences.

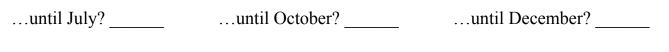
a. The difference between 70 and 67	b. The difference between 100 and 96

Sample worksheet from www.mathmammoth.com

2. Write the time an hour later, and then another half-hour later. Use numbers.

Now it is:	a. 12:30	b. 4:00
An hour later, it is:		
Plus a half- hour later, it is:		

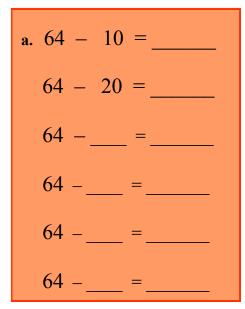
1. Let's say it is March now. How many months is it...



2. Add.

a. 17 + 9 =_____ b. 36 + 5 =_____ c. 78 + 7 =_____

3. Find the pattern and continue it.



4. Add or subtract.

a.
$$17 - 8 =$$

b. $9 +$ ____ = 18
c. ____ - 7 = 8
d. $6 + 11 =$ ____
e. $14 -$ ____ = 5
f. $7 +$ ____ = 16

5. Solve the word problems.

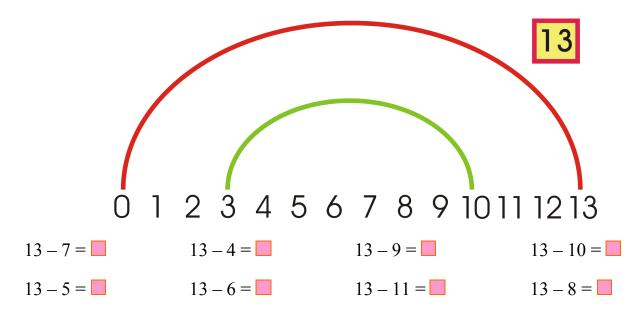
- **a.** On Friday, Daren ordered a book online and it arrived five days later. What day of the week did it arrive?
- **b.** Grace got up at 7:30 this morning. What time did she go to sleep if she slept 8 hours?

Tomorrow morning, Grace has to get up an hour and and a half earlier than she did today. What time will that be?

Sample worksheet from www.mathmammoth.com

Chapter 4

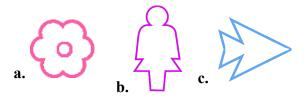
1. Fill in and color the number rainbow. Then practice the subtractions.



2. How many hours is it?

from	12 midnight	5 AM
to	12 noon	3 PM
hours		

3. Divide these shapes into two halves. Then color one half.



4. Add. Regroup if you can make a new ten from the ones.

a.	3 6	b. 4 3	c. 57	d. 79	e. 64
	+ 1 5	+ 4 5	+ 2 8	+ 1 6	+ 2 6
_					

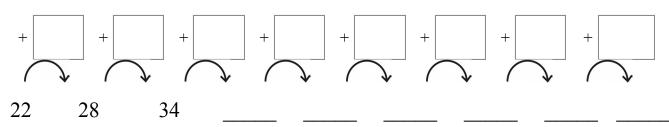
5. Solve the problem. Write a number sentence, not just the answer.

Seth had \$28. Then the neighbor paid him \$7 for walking the dog. How much money does he have now?

1. Fill in the missing dates in the table. Use the calendar to help!

Date 1 week ago			Dat	Date now		Date 1 week later		
			Aug	gust 26				
2. Add.								
a. 	4 7 2 5 1 4	b. 7 2 + 3 6		5 3 7 9 + 3 4	d. 	1 5 6 9 - 7 3	e. $9 \ 0 + 6 \ 8 - 7$	

3. Figure out the pattern and continue it!



4. Subtract.

a 33 - 9	=	h 61 - 6 =	75 - 8 =
a. 55)			

5. Solve the word problems. Write number sentences, not just the answers.

a. Joy has 17 tomato plants, 30 green bean plants, and 6 pepper plants in her garden. How many plants does she have in total?	
b. A very hungry grasshopper came along and ate 5 of her plants! How many plants does she have left?	