
Novel·**Ties**



A Study Guide Written By Jacqueline Hacinli Edited by Joyce Friedland and Rikki Kessler

LEARNING LINKS P.O. Box 326 • Cranbury • New Jersey 08512

TABLE OF CONTENTS

Novel-Ties® are printed on recycled paper.

The purchase of this study guide entitles an individual teacher to reproduce pages for use in a classroom. Reproduction for use in an entire school or school system or for commercial use is prohibited. Beyond the classroom use by an individual teacher, reproduction, transmittal or retrieval of this work is prohibited without written permission from the publisher.

For the Teacher

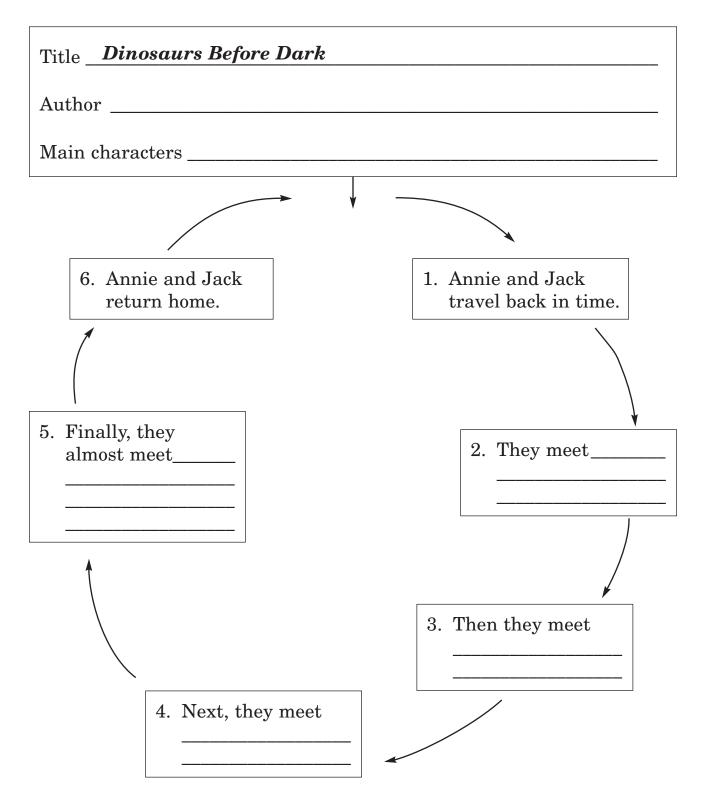
This reproducible study guide to use in conjunction with a specific novel consists of lessons for guided reading. Written in chapter-by-chapter format, the guide contains a synopsis, pre-reading activities, vocabulary and comprehension exercises, as well as extension activities to be used as follow-up to the novel.

In a homogeneous classroom, whole class instruction with one title is appropriate. In a heterogeneous classroom, reading groups should be formed: each group works on a different novel on its reading level. Depending upon the length of time devoted to reading in the classroom, each novel, with its guide and accompanying lessons, may be completed in three to six weeks.

Begin using NOVEL-TIES for reading development by distributing the novel and a folder to each child. Distribute duplicated pages of the study guide for students to place in their folders. After examining the cover and glancing through the book, students can participate in several pre-reading activities. Vocabulary questions should be considered prior to reading a chapter; all other work should be done after the chapter has been read. Comprehension questions can be answered orally or in writing. The classroom teacher should determine the amount of work to be assigned, always keeping in mind that readers must be nurtured and that the ultimate goal is encouraging students' love of reading.

The benefits of using NOVEL-TIES are numerous. Students read good literature in the original, rather than in abridged or edited form. The good reading habits, formed by practice in focusing on interpretive comprehension and literary techniques, will be transferred to the books students read independently. Passive readers become active, avid readers.

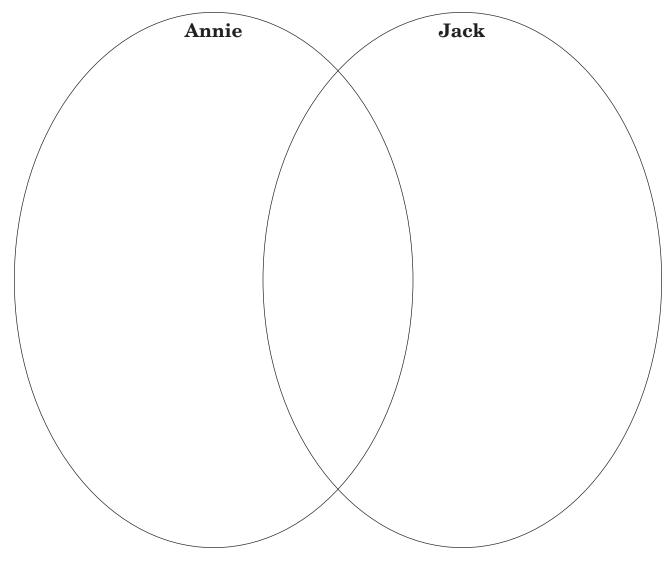
STORY MAP



Chapter 1 (cont.)

Graphic Organizer: Character

Use the Venn diagram below to compare Annie and Jack. Write about the ways they are the same in the overlapping part of the circles. Add more information as you continue to read the story.



Writing Activity:

Write about a real or imagined time when you made an interesting discovery. Tell what you saw and what you did.