the Ultimate Iomeschool Planner

a planning system designed by

DebraBell

count your encourage record your blessings independence progree

Monthly Planning Sessions

Selv And

that it must all did

and R for

Field Trip to

WY Conda

2011

Note any exceptions, such as, your spouse being home that may break your routines.

Pass on tasks that consume your time to older children as soon as they are ready. This will benefit both of you.

> l kenge blandte samble blas mandte - Andlar bravning cand. R vænde mår Allika sen Sallar frig A make 10 mult for freeser while Balant or Labore for Gill

September

Reduce gridlock by becoming more efficient. Fill your freezer with prepared meals at the beginning of the school year to reduce the time crunch around dinner time.

Family slight

OFamily Night 25 month Otom and I date night 25 month **O**Sally Anne wisely charges friends @ Memorize Romans & together B Keep building a relationship as Mr. Allen @Hespitality is month DPatty train Julie @ Timmy learns to help Dad a Jaam work DSells finds ministry pecition at church @ Sally Anne - Algebra I success OTimmy - self control @ me - exercise de ak

Follow these steps in filling out the Monthly **Planner** pages:

Cref 4-0

- ✓ Review the prior month's plan and recall God's specific demonstrations of faithfulness and grace.
- Cultivate thankfulness for His activity.
- Schedule down time. God designed us to need rest.
- Use the Family Priorities form as your prayer list—ask God to supply the growth in these areas over the next month.
- Next, block out time on the new month. for your priorities.
- Troubleshoot scheduling gridlock.
- Prayerfully consider if all your 4 commitments are from God.
- Thank God for the abundant grace He 4 will give you to faithfully complete these commitments.


Follow these steps in filling out the Weekly **Planner** pages:

- Begin each week with a planning session in a quiet place.
- Start by recounting God's faithfulness during the prior week.
- Make a commitment to God's Word a central part of your plan for peace.
- Consider the areas where you are most vulnerable. Prayerfully outline a battle plan to overcome temptation.
- A list of fighter verses is available free of charge at desiringgod.org.

Morrents	Carl Martin
The field forth to ministrate study for Confer - Sair aver 20 Effected of mitoclash birth and to	
Object of mitrating burst and heread have as her 20 a menurch angeliation or here have no her tel of	Fim - completed
	the match and read
intervention	Shiph Crippe Ch
Mr. Connecting game is faile all considered for the adaptive American forders	Sally - finally to
	85% at her mill
his arminus injustors	- and completed to
	week's fersion are in
Miled (he Hertesher Trai) after church with the Geers and Kouchs - a beautiful Fall due	- the periodical la
Reachs - a bead ful fall day	milligrain breat of
anity Lenies - Victories - Programs - Promising signs - Simul beginnings	- Finished projects - et
Secur pare of a brackful overs of Allow's for Sally to near to a pare for permittion (a pear used only as fordays to be seen to a	and the second second
Save has devention to leave used antip as founds to be can beach - The she has there for the used configurate to be can beach - The she has there for the used completely and using the	the mentalizety Tanks due
The and that there is the set of	that class at the const
	when the children in
and an other project for cred without arguing	
working an other drajent for circle without arguing	
an only an over project for straig without arguing	
an only an (new project for const without without	
an ong an (new project for const without organiz	
ne ong an (new project for trady without without	

14 user's guide

Weekly Planning Breaks



Write down all signs of forward momentum. (Your kids are going to peek in here to see what you find noteworthy.) Show them how to celebrate small beginnings and promising signs.

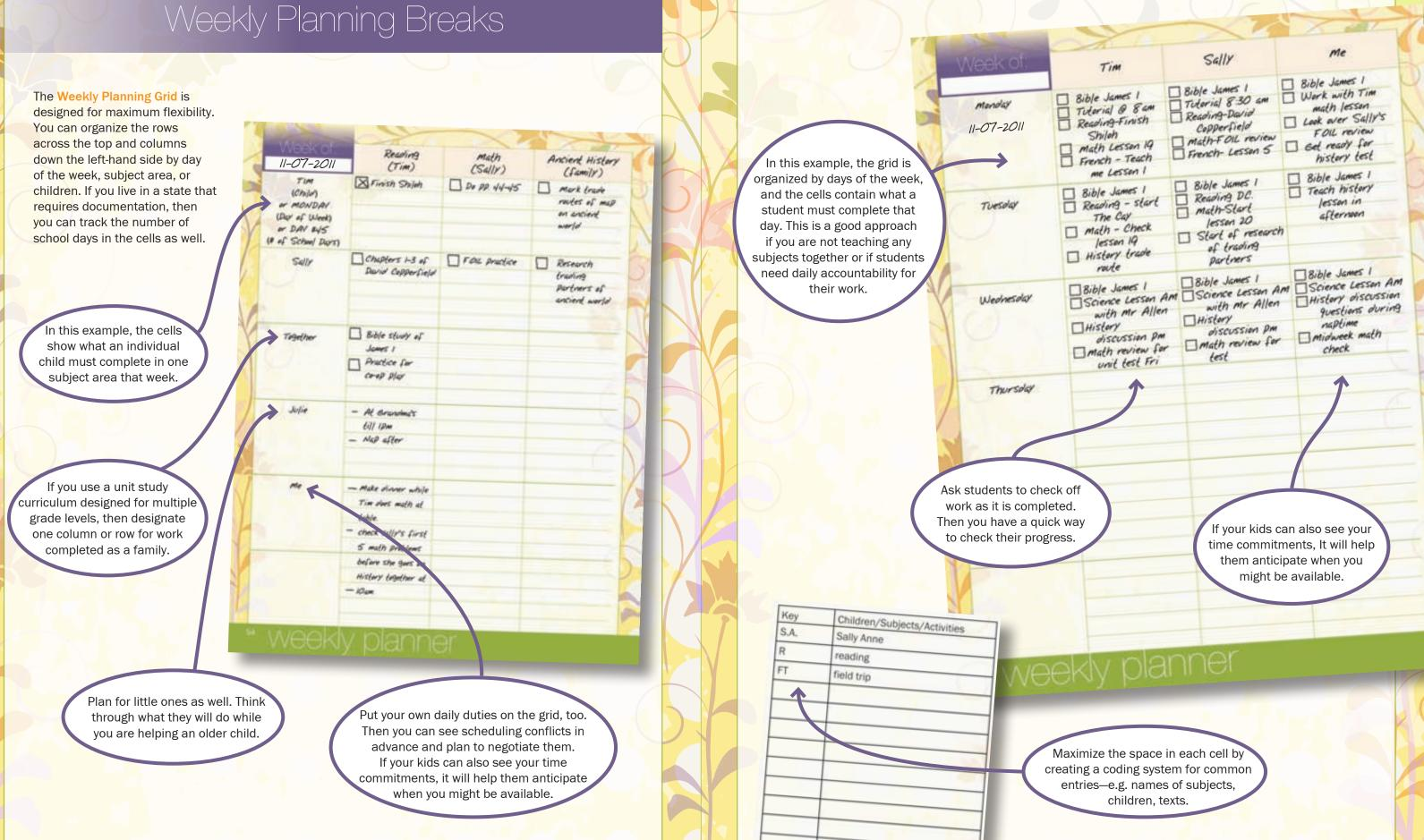
and read the

Smally scored her mills eran

West this week

Taking time to document God's particular kindnesses and evidences of grace in your family's life will build your faith for the future and create a family heirloom for future generations

USEN'S QU



user's guide

17

<u>user's guide</u>

	Month		Year			
	Sunday	Monday	Tuesday	Wednesday		Thursday
					JKU	
	19.5					
1						
V						
K	Notes					
	· · · · · · · · · · · · · · · · · · ·					
						May the favor of the Lord our God rest on us; establis of our hands.
1						of our hands. Psalm 90:17

<u>48</u> <u>monthly</u> planner

MOr

Getting things done is not always what is most important. There is value in allowing others to learn, even if the task is not accomplished as quickly, efficiently, or effectively. *R. D. Clyde*

Saturday

Notes

olish the work of our hands for us—yes, establish the work

ntniy plar

Memorable N
- Progress - Prom
Evidenc
N
- God's mercy - G

Noments


Achievements

	- !	0	In a set	!	E lue	- II	the second second second	
nigina	einne -	Smail	neall	ninae	- Hn	ICNAN	projects	2
INGING	SIGIN	Orrian	NUGI	1111193	1 11 1		projocic	,

ces of Grace

God's faithfulness - God's protection - God's provision

199



Notes

Supplies

Appointments

The prime purpose of being four is to enjoy being four — of secondary importance is to prepare for being five. Jim Trelease

Teaching Tips,

IDENTIFY YOUR CHILD'S LEARNING STYLE

Type A: (Actual-Spontaneous Learner)

must do to learn autonomous flexible risk-taker competitive

inventive outgoing seeks adventure and variety short attention span does not like boundaries impulsive

Type B: (Actual-Routine Learner)

methodical	a nu
likes rules, routine and	dep
tradition	not
compliant	not
desires your approval	feel
thoughtful and helpful	

urturer by nature endable flexible inventive ler

Type C: (Conceptual-Specific Learner)

serious-minded inquisitive satisfied being alone independent learner strong powers of concentration

focused interest easily frustrated perfectionistic detail-oriented thinker mathematical

Type D: (Conceptual-Global Learner)

thinks big picture	
creative	
interested in people	
enjoys groups	
outgoing	

verbal peacemaker ambitious intuitive forgetful careless

Learning Styles Inventory (Golay, 1982) You will find tips for teaching to your child's learning style in chapter 9 of The Ultimate Guide to Homeschooling (Apologia, 2009).

eaching ti

Bloom's Taxonomy of Thinking Skills

When children use higher levels of thinking (i.e., analysis, synthesis, or evaluation) to learn, what they learn is stored in long-term memory and therefore readily recalled.

therefore readily reca	neu.
Knowledge	I remember, I know, I recall, I define, I name, I recognize, I memorize, I repeat, I identify, I list
Comprehension	I understand, I summarize, I explain, I reword, I exemplify, I discuss, I describe, I draw, I match
Application	I use what I know, I research, I demonstrate how, I solve a problem, I perform, I organize, I practice, I calculate, I operate
Analysis	I break down information, I compare and contrast, I note relationships, I categorize, I explain cause and effect, I deduce, I investigate, I experiment, I classify, I discriminate, I probe
Evaluation	I form and support opinions, I justify, I recommend, I predict, I critique, I appraise, I conclude, I choose, I argue, I estimate, I consider
Synthesis	I use what I know to cre- ate something new, I plan, I infer, I propose, I invent, I write, I compose, I collect, I modify, I formulate, I ar- range, I design, I construct, I generalize

Twenty Power Tools of Learning from
the Study-Smart Student Toolkit1. Analyze it!2. Classify it!3. Compare it!4. Contrast it!5. Connect it!5. Connect it! 6. Define it! 7. Discuss it! 8. Elaborate it! 9. Evaluate it!

10. Exemplify it!

Study Smart Student Toolkit

What's the difference between an expert learner and one who struggles to process new information? The study-smart student employs learning strategies that I call the Power Tools of Learning. When students use the tools shown on the chart above, many different parts of the brain fire up and come online. And when students are both cognitively and emotionally engaged in what they are learning, they process information more effectively and at a deeper level and can later recall more details of what they've learned.

Our job as parents is to create an environment that allows our students the time and opportunity to use these power tools. Here's how:

- total immersion in the new information, and that's when deep processing occurs.
- supplying each in equal parts, your kids will prosper.

Yes, these strategies do require more time than simple memorization. But this is the stuff of deep cognition, and the process cannot be rushed. However, you will find you pick up speed over time for two reasons: First, your children will understand more fully what they have already learned, so re-teaching and reviewing will not be necessary. Secondly, your children will find they love to learn, and this motivation will transform them into independent and lifelong learners, making your job much easier. Download the full article for the Study-Smart Student Toolkit at DebraBell.com

15. Name it! 16. Organize it! 17. Question it! 18. Repeat it! 19. Transform it! 20. Use it!

 Focus on the three P's—projects, papers and performances. These types of activities (as opposed to rote memorization, for example) require kids to organize their time, think through multiple aspects of an assignment, and stay focused on the material over several days or even weeks. This approach fosters

• Trigger positive emotions. We learn more when we are laughing, happy, experiencing pleasure, or lost in awe and wonder. Curl up on the couch together daily and read aloud. Integrate learning into the relational moments of your family life such as dinner time, vacations, and extended family visits. Build leisure into the school day. While we are at rest, our brains continue to process and store information recently learned. Teach your children to value daydreaming, chasing after rabbit trails, playing outdoors, and watching clouds. A good motto to adopt is "Rigor and rest, rigor and rest." By

teaching ti